Commercial Bank Financial Services (L.L.C.) PO Box 3232, Doha, State of Qatar Tel: +974 4449 5522 Fax: +974 444 19578



May 26, 2022

**GLOBAL MARKETS** 

| Indices                 | Closing  | Cha     | nge   | Perforn | nance   |
|-------------------------|----------|---------|-------|---------|---------|
| multes                  | Level    | Value   | (%)   | MTD (%) | YTD (%) |
| Global                  |          |         |       |         |         |
| S&P 500                 | 3,978.7  | 37.3    | 0.9   | (3.7)   | (16.5)  |
| Dow Jones Ind. Average  | 32,120.3 | 191.7   | 0.6   | (2.6)   | (11.6)  |
| Nasdaq 100              | 11,943.9 | 174.1   | 1.5   | (7.1)   | (26.8)  |
| FTSE 100                | 7,522.8  | 38.4    | 0.5   | (0.3)   | 1.9     |
| DAX 30                  | 14,007.9 | 88.2    | 0.6   | (0.6)   | (11.8)  |
| CAC 40                  | 6,298.6  | 45.5    | 0.7   | (3.6)   | (11.9)  |
| BIST 100                | 2,418.1  | 43.1    | 1.8   | (0.5)   | 30.2    |
| Nikkei                  | 26,677.8 | (70.3)  | (0.3) | (0.4)   | (7.1)   |
| Hang Seng               | 20,171.3 | 59.2    | 0.3   | (4.6)   | (14.0)  |
| Shanghai Composite      | 3,107.5  | 36.5    | 1.2   | 0.8     | (15.6)  |
| BSE Sensex              | 53,749.3 | (303.4) | (0.6) | (5.3)   | (7.2)   |
| GCC                     |          |         |       |         |         |
| QE Index                | 12,858.6 | (16.0)  | (0.1) | (5.3)   | 10.7    |
| Saudi Arabia (TASI)     | 12,300.9 | 288.0   | 2.3   | (10.4)  | 9.0     |
| UAE (ADX)               | 9,559.3  | 87.0    | 0.9   | (6.0)   | 11.6    |
| UAE (DFM)               | 3,258.0  | (0.8)   | (0.0) | (12.4)  | 2.0     |
| Kuwait (KSE)            | 7,583.7  | 47.1    | 0.6   | (9.8)   | 7.0     |
| Oman (MSM)              | 4,121.6  | 1.8     | 0.0   | (0.9)   | (0.2)   |
| Bahrain (BAX)           | 1,888.9  | (1.2)   | (0.1) | (8.1)   | 5.2     |
| MSCI GCC                | 787.2    | (5.3)   | (0.7) | (11.8)  | 6.4     |
| Dow Jones Islamic       | 5,009.0  | 16.3    | 0.3   | (6.3)   | (22.4)  |
| Commodity               |          |         |       |         |         |
| Brent (USD/bbl)         | 114.0    | 0.5     | 0.4   | 6.0     | 46.6    |
| WTI (USD/bbl)           | 110.3    | 0.6     | 0.5   | 4.9     | 46.7    |
| Natural Gas (USD/mmBTU) | 9.0      | 0.2     | 2.0   | 20.0    | 140.5   |
| Gold Spot (USD/t oz.)   | 1,846.2  | (18.9)  | (1.0) | (0.8)   | 1.0     |
| Copper (USD/lb)         | 4.3      | (0.0)   | (1.1) | 0.5     | (4.0)   |
| Source: Refinitiv Eikon |          |         |       |         |         |

## **QATAR MARKET OVERVIEW**

| - 4                     |            |            |                       |                          |
|-------------------------|------------|------------|-----------------------|--------------------------|
| GCC Fundamentals        | P/E<br>(x) | Р/В<br>(x) | Dividend<br>Yield (%) | Value Traded<br>(USD mn) |
| Qatar All Share         | 15.2       | 1.5        | 3.4                   | 168.4                    |
| DSM 20                  | 15.3       | 1.6        | 3.5                   | 152.9                    |
| Saudi Arabia (TASI)     | 19.6       | 2.5        | 2.5                   | 2,308.6                  |
| UAE (ADX)               | 20.6       | 2.6        | 2.0                   | 359.4                    |
| UAE (DFM)               | 13.1       | 1.1        | 0.0                   | 80.9                     |
| Kuwait (KSE)            | 12.2       | 1.6        | 2.7                   | 312.1                    |
| Oman (MSM)              | 10.6       | 0.7        | 5.2                   | 3.0                      |
| Bahrain (BAX)           | 7.3        | 1.0        | 4.3                   | 1.1                      |
| Source: Refinitiv Eikon |            |            |                       |                          |

| Qatar Trading Activity | ivity Close 1D Change Performan |       | mance | Vol.       | P/E     |          |      |
|------------------------|---------------------------------|-------|-------|------------|---------|----------|------|
|                        | Price                           | Value | (%)   | YTD<br>(%) | YoY (%) | ('000)   | ттм  |
| Top Gainers            |                                 |       |       |            |         |          |      |
| ALKHALEEJ GROU         | 4.0                             | 0.1   | 3.1   | 11.6       | (4.3)   | 2,596.0  | 26.5 |
| GULF WAREHOUSI         | 4.4                             | 0.1   | 2.6   | (3.0)      | (14.6)  | 3,030.1  | 11.3 |
| QNB                    | 21.0                            | 0.4   | 1.7   | 4.0        | 20.9    | 9,052.5  | 15.5 |
| AL MEERA CONSM         | 18.3                            | 0.2   | 1.3   | (6.7)      | (2.2)   | 67.9     | 19.2 |
| OOREDOO QSC            | 7.3                             | 0.1   | 1.3   | 3.3        | 4.2     | 2,844.7  | 45.3 |
| Top Losers             |                                 |       |       |            |         |          |      |
| QA INDUS MANF          | 3.0                             | (0.1) | (1.9) | (1.9)      | 3.0     | 130.6    | 9.5  |
| QA ISLAMIC BK          | 24.7                            | (0.4) | (1.4) | 34.5       | 44.0    | 4,004.2  | 16.8 |
| QATAR ALUMINIU         | 2.0                             | (0.0) | (1.4) | 9.6        | 20.2    | 14,136.9 | 11.6 |
| UNITED DVLPMNT         | 1.4                             | (0.0) | (1.3) | (7.4)      | (9.6)   | 737.7    | 14.0 |
| DLALA' BROKERA         | 1.6                             | (0.0) | (1.2) | 32.1       | (6.6)   | 254.1    | 12.3 |

Source: Refinitiv Eikon; Note: Prices are in local currency.

### MARKET COMMENTARY

### Global

Global shares rose on Wednesday after notes from the US Federal Reserve's early May meeting showed a strong likelihood that the world's most powerful central bank will approve two more half-percentage-point rate hikes in coming months.

Wall Street ended higher as investors were heartened by the fact that policymakers at the Fed unanimously felt the US economy was very strong as they grappled with reining in inflation without triggering a recession. The DJIA rose 0.6%, the S&P 500 gained 0.9%, and the Nasdaq 100 added 1.5% while Europe's STOXX 600 rose 0.6%.

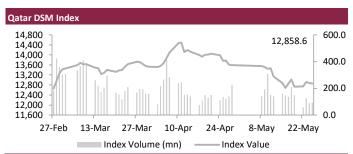
In Asia, Japan's Nikkei closed 0.3% lower on Wednesday, tracking overnight declines on major US stock indexes, although the losses were limited as some investors scooped up beaten-down shares. China stocks rallied in late trading on Wednesday to rebound from their worst session in nearly three weeks thanks to Beijing's economic support measures, although gains were capped by worries over slowing growth in the COVID-hit economy.

# GCC

Most Gulf stock markets traded mixed on Wednesday Saudi Arabia's benchmark index advanced 2.3%, buoyed by a 3.2% jump in Al Rajhi Bank and a 8.3% surge in Riyad Bank. Dubai's index ended flat while Abu Dhabi index reversed early losses to finish 0.9% higher, supported by a 1.7% gain in the UAE' largest lender First Abu Dhabi Bank.

## Qatar

The Qatari benchmark index fell 0.1% on Wednesday. Alkhaleej Takaful Insurance (+3.1%) and Gulf Warehousing (+2.6%) were the top gainers of the day. Out of the 44 traded stocks, 14 advanced, 27 declined and 3 remained unchanged. Total traded volume in the market was slightly higher than the previous trading session. The Telecoms index advance 0.8% and the Transportation index increased by 0.5% while the Real Estate index lower by 0.6%



Source: Refinitiv Eikon

| QE Sector Indices          | Closing Level | 1D Change (%) |
|----------------------------|---------------|---------------|
| Banks & Financial Services | 5,565.6       | 0.2           |
| Consumer Goods & Services  | 8,646.7       | (0.4)         |
| Industrials                | 4,698.3       | 0.0           |
| Insurance                  | 2,689.3       | 0.1           |
| Real Estate                | 1,795.5       | (0.6)         |
| Telecoms                   | 1,108.5       | 0.8           |
| Transportation             | 3,921.7       | 0.5           |
| Source: Refinitiv Eikon    |               |               |
| Qatar Trading Summary      | Buy (%)       | Sell (%)      |
| Qatari Individuals         | 20.3          | 21.7          |
| Qatari Institutions        | 15.6          | 30.8          |
| Qatari – Total             | 35.9          | 52.5          |
| Foreign Individuals        | 9.0           | 11.1          |
| Foreign Institutions       | 55.1          | 36.4          |
| Foreign – Total            | 64.1          | 47.5          |
| Source: Qatar Exchange     |               |               |



**البنك التجاري للخدمات المالية (ذ.م.م.)** ص.ب ٣٣٣٣، الدوحة، قطر هاتف: ١٩٥٢ EEEE ٩٧٩+ فاكس: ١٩٥٨ EEEE ٩٩٨+

### **GLOBAL NEWS**

- US budget deficit for fiscal 2022 will shrink to USD 1.036tn from USD 2.775tn in fiscal 2021 as a strong economic recovery from the COVID-19 pandemic produces a surge of tax receipts, the Congressional Budget Office said on Wednesday. (Source: Reuters)
- Twitter Inc will face skeptical shareholders during its annual meeting, as doubt remains over whether the social media company will complete its deal to be acquired by billionaire Elon Musk at the agreed-upon price. (Source: Reuters)
- The US Securities and Exchange Commission will propose rule changes aimed at stamping out unfounded claims by funds on their ESG credentials and enforcing more standardization of such disclosures. (Source: Reuters)
- EU states have reported the freezing of about EUR 23bn (USD 24.5bn) of assets of the Russian Central Bank, a top EU official said on Wednesday, revealing for the first time a figure that was expected to be much higher. (Source: Reuters)
- Finance Minister Shunichi Suzuki said surging raw material prices due to Russia's invasion of Ukraine may disrupt Japan's economic recovery from the coronavirus fallout, as the government submitted to parliament a draft extra budget to fight inflation. (*Source: Mainichi*)
- Japan plans to use its new type of sovereign debt to fund a wide range of projects designed to reduce emissions, possibly including nuclear power. (Source: Japan Times)
- China and the US are committed to reach an arrangement on the audit inspection issue that is in line with legal and regulatory requirements for both sides, China's securities regulator said. (*Source: Reuters*)
- Didi Global may have ensured its survival after winning shareholders' nod for a US stock delisting but a quick return to growth won't be easy for the Chinese ride-hailer as it still faces regulatory scrutiny and as COVID-19 has hurt the business. (Source: Reuters)

### **GCC NEWS**

- The MENA region saw a 400% YoY increase in the number of firms listing with 15 IPOs raising proceeds of USD 4bn, a jump of 1,242% in value when compared to the same period in 2021. (*source: Trade Arabia*)
- The UAE's non-oil foreign trade in Q1-22 was close to AED 500bn for the first time in the country's history, totalling AED 499.7bn, a growth of 20.5% compared to AED 414.6bn recorded in the same period of 2021, according to the Federal Competitiveness and Statistics Centre. (Source: Emirates News Agency)
- The UAE has won a contract to operate ground services at three airports in Afghanistan, UAE presidential adviser Anwar Gargash said on Twitter, confirming an announcement made earlier by the Taliban. (Source: Reuters)
- Dubai's Emirates Central Cooling Systems Corporation has invited investment banks to pitch for roles in its planned IPO, which is slated for later this year. (Source: Reuters)
- The Abu Dhabi Fund for Development has supported hundreds of development projects in Jordan since 1974, with aggregated financing reaching AED 6.5bn (USD 1.76bn). (source: Zawya)
- Saudi Arabia's non-oil exports including re-exports stood at SAR 28.2bn (USD 7.5bn) in March, from SAR 22.5bn in February according to data from the General Authority of Statistics. (*Source: Arab News*)
- Saudi Telecom Co and Chinese technology giant Alibaba have set up a new company with an investment of SAR 894mn (USD 238.3mn) to tap into the growing cloud computing market. (*Source: Zawya*)
- BinDawood Holding Co. is optimistic about continuing with a good performance in Q2-22 following strong Q1-22, which saw the company

May 26, 2022 reporting a 5% growth in profit to SAR 65.5mn (USD 17.46mn), the retailer's CEO Ahmad BinDawood told Argaam. (Source: Arab News)

- Google drove about SAR 12.2bn (USD 3.25bn) in economic activity in Saudi Arabia in 2021, with the Android Developer ecosystem supporting at least 29,000 jobs in the kingdom every year. (Source: Trade Arabia)
- KKR & Co. has raised USD 1.1bn in its inaugural Asia credit fund that provides debt financing to companies, expecting volatility will spark opportunities and deliver high returns, according to Bloomberg. (Source: Arab News)
- The APICORP posted net income for 2021 of USD 99.6mn, down 13% from USD 115mn in 2020. The bank, headquartered in Saudi Arabia, said its corporate banking portfolio increased 19% to USD 4.6bn. Assets grew slightly YoY to 8bn. (*Source: Zawya*)
- The next 10 years will be a golden era for Saudi hospitality as the country has laid down the foundation of transformation in the sector, according to a top official of Knight Frank in the MENA. (Source: Arab News)
- Saudi Retal Urban Development Co. has announced its price range as it seeks up to SAR 1.44bn (USD 384mn) from an IPO. (Source: Arab News)
- Saudia Dairy and Foodstuff Co.'s board has recommended a dividend payout of SAR 3 per (USD 0.8) share, 30% of capital, for the second half of the fiscal year ended March 31, 2022. (Source: Arab News)
- Saudi Indian Co. for Cooperative Insurance has been delisted from the Saudi stock exchange. The resolution was issued by the CMA after a Riyadh court endorsed the decision to liquidate the firm, according to a CMA disclosure on Tuesday. (Source: Arab News)
- World's largest asset management firm BlackRock has appointed a board for its business in Saudi Arabia. Suliman Algwaiz will take over as chairman, BlackRock said in a statement. (Source: Arab News)
- Omantel signed an MoU with Microsoft to collaborate on driving business value and accelerating ICT innovation to support the telco's digital transformation strategy, streamline and improve services across the Sultanate of Oman. (Source: Oman Observer)
- Shell Development Oman LLC and Petroleum Development Oman LLC have agreed to collaborate and jointly study Carbon Capture Utilization and Storage opportunities in the Sultanate of Oman. (Source: Oman Observer)
- Bahrain's Labour Fund has signed a new strategic cooperation agreement with the American Industrial Acquisition Corporation, a global organization specialized in company turnaround, M&A, PE and improving non-performing enterprises. (Source: Trade Arabia)
- The National Bank of Kuwait said Wednesday it terminated all banking operations in Jordan under the agreement signed with the Arab Jordan Investment Bank in last February. (*Source: Arab Times*)

### **QATAR NEWS**

- The Qatari Hotels Association signed an MoU with the Italian hotelier's association Federalberghi in the Italian capital, Rome. (Source: The Peninsula)
- Qatar dairy firm Baladna has increased its ownership stake in Egypt's Juhayna Food Industries to 10% in a deal worth QAR 2.5mn (USD 686,624). Baladna has bought 1.4mn shares in Juhayna, bringing the total investment in the latter to QAR 139mn. (Source: Arab News)
- Electro Trade Co. has entered into a partnership agreement with Siemens in offering customized solutions based on Siemens Smart Infrastructure Electrical & Building Products. (Source: The Peninsula)
- Commercial Bank has announced that it has become the Exclusive Innovation Partner of the Euromoney Qatar Conference 2022. (Source: Gulf Times)



May 26, 2022

**البنك التجاري للخدمات المالية (ذ.م.م.)** ص.ب ١٣٢٣، الدوحة، قطر هاتف: ١٢٥٢ EEEE ٩٧٢ فاكس: ١٩٥٧ EEEE ٩٧٢

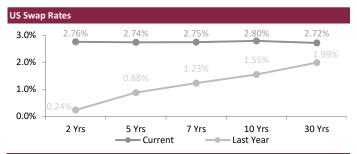
Commercial Bank Financial Services (L.L.C.) PO Box 3232, Doha, State of Qatar Tel: +974 4449 5522 Fax: +974 444 19578

| FX RATES   |          |            |        |
|------------|----------|------------|--------|
| Currencies | Value    | Currencies | Value  |
| EUR/USD    | 1.0710   | USD/QAR    | 3.6400 |
| USD/JPY    | 127.3100 | EUR/QAR    | 3.8984 |
| GBP/USD    | 1.2594   | JPY/QAR    | 0.0286 |
| USD/CHF    | 0.9615   | GBP/QAR    | 4.5842 |
| USD/CAD    | 1.2815   | CHF/QAR    | 3.7858 |
| AUD/USD    | 0.7093   | CAD/QAR    | 2.8404 |
| NZD/USD    | 0.6474   | AUD/QAR    | 2.5819 |
| USD/INR    | 77.0082  | INR/QAR    | 0.0473 |
| USD/TRY    | 16.3383  | TRY/QAR    | 0.2228 |
| USD/ZAR    | 15.7308  | ZAR/QAR    | 0.2314 |
| USD/BRL    | 4.8275   | BRL/QAR    | 0.7540 |

### **INTERBANK OFFERING & US SWAP RATES**

| Duration | Overnight | 1 Week | 1 Month | 3 Month | 1 Year |
|----------|-----------|--------|---------|---------|--------|
| LIBOR    | 0.82      | 0.08   | 1.02    | 1.53    | 2.69   |
| EURIBOR  | (0.65)    | (0.57) | (0.54)  | (0.36)  | 0.36   |
| QAIBOR   | 0.70      | 0.75   | 1.00    | 1.15    | 1.85   |
| SAIBOR   | 1.60      | 1.61   | 1.89    | 2.93    | 3.25   |
| EIBOR    | 0.86      | 0.90   | 1.09    | 1.51    | 2.43   |
| BMIBOR   | 1.60      | 1.78   | 2.52    | 2.64    | 3.54   |
| KIBOR    | 0.81      | 1.31   | 1.63    | 1.88    | 2.44   |

Source: Refinitiv Eikon



Source: Refinitiv Eikon

# **GCC COMPANY RESULTS**

| Company Name                    | Revenues (mn) | YoY (%) | QoQ (%) | Net Profit (mn) | YoY (%) | QoQ (%) |
|---------------------------------|---------------|---------|---------|-----------------|---------|---------|
| Abdulmohsen Al Hokair Group     | 172.4         | 22.3    | -11.0   | NA              | NA      | NA      |
| Saudi Real Estate Company       | 282.1         | 54.5    | -48.0   | NA              | NA      | NA      |
| National Metal Manufacturing    | 77.0          | 18.0    | 25.2    | -7.1            | NA      | NA      |
| RAK Ceramics                    | 783.1         | 8.3     | 4.1     | 56.6            | -6.7    | 25.2    |
| Al Gassim Investment Holding    | 2.7           | -3.6    | -3.8    | NA              | NA      | NA      |
| Tourism Enterprises Company     | 2.3           | -29.8   | -40.1   | NA              | NA      | NA      |
| Batic Investments and Logistics | 109.7         | 0.3     | -24.1   | NA              | NA      | NA      |
| National Gypsum Company         | 14.6          | -46.0   | -12.1   | NA              | NA      | NA      |
| FOODCO Holding                  | 24.0          | -41.8   | -59.5   | NA              | NA      | NA      |
| Al Babtain Power and Telecom    | 411.5         | 27.8    | -3.2    | 8.7             | -43.8   | 17.9    |
| Jabal Omar Development Co       | 109.7         | 408.3   | -34.9   | NA              | NA      | NA      |
| Al Khaleej Training and Edu     | 231.2         | 12.3    | -1.1    | -5.1            | NA      | NA      |

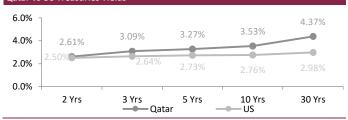
Source: Refinitiv Eikon; Note: All figures are in local currency

## FX Commentary

The USD rose on Wednesday, holding most of its earlier gains after minutes from the Federal Reserve's May meeting showed that most participants believed half-percentage-point rate increases would likely be appropriate in June and July. The US Dollar index rose 0.2% to 102.06.

The EUR/USD went down 0.5% to 1.0680. The GBP/USD traded up 0.3% to 1.2564. The USD/JPY went up 0.4% at 127.31. The USD/CNY went up 0.6% at 6.6916. The USD/CAD traded flat at 1.2815. The AUD/USD slid 0.14% to 0.7093. Elsewhere, the RBNZ became the latest central bank to raise interest rates by half a point. While that move was expected, it also provided hawkish guidance on its policy path, noting a larger and earlier hike reduced the risk of inflation becoming persistent. The NZD/USD was up 0.2% at 0.6474.

# SOVEREIGN YIELD CURVES & CDS SPREAD Qatar vs US Treasuries Yields



Source: Refinitiv Eikon, Investing.com

| 5 Years CDS | Spread 6 | M Change | 5 Years CDS  | Spread 6N | 1 Char |
|-------------|----------|----------|--------------|-----------|--------|
| US          | 16.3     | 0.7      | Turkey       | 723.9     | 23     |
| UK          | 11.4     | 0.4      | Brazil       | 239.6     | (2     |
| Germany     | 13.1     | 3.9      | Egypt        | 841.7     | 34     |
| France      | 23.5     | 3.4      | Abu Dhabi    | 66.8      | 2      |
| Italy       | 131.9    | 41.2     | Bahrain      | 307.1     |        |
| Greece      | 170.4    | 64.2     | Dubai        | 126.7     | 3      |
| Russia      | 10,881.2 | 10,759.1 | Qatar        | 67.3      | 2      |
| Japan       | 20.3     | 0.4      | Saudi Arabia | 68.2      | :      |

Source: Refinitiv Eikon, worldgovernmentbonds.com



**البنك التجاري للخدمات المالية (ذ.م.م.)** ص.ب ٣٢٣٢، الدوحة، قطر هاتف: ٥١٢٥ ١٩٤٩ ٩٧٤ فاكس: ١٩٥٧ ١٩٤٩ ٩٧٤

Commercial Bank Financial Services (L.L.C.) PO Box 3232, Doha, State of Qatar Tel: +974 4449 5522 Fax: +974 444 19578

May 26, 2022

## QSE MAIN FINANCIAL INDICATORS (as on 25<sup>th</sup> May 2022)

| Company                    | Dividend Yield | P/B Ratio | P/E Ratio | EPS  | BV/Share | Stock Price | Company                      |
|----------------------------|----------------|-----------|-----------|------|----------|-------------|------------------------------|
|                            | (%)            | (x)       | (x)       | (QR) | (QR)     | (QR)        | . ,                          |
| QNB                        | 2.7            | 2.0       | 15.5      | 1.3  | 10.7     | 21.0        | QNB                          |
| Qatar Islamic Bank         | 2.3            | 2.4       | 16.8      | 1.4  | 10.5     | 24.7        | المصرف                       |
| Comm. Bank of Qatar        | 2.3            | 1.2       | 13.2      | 0.5  | 5.9      | 7.0         | التجاري                      |
| Doha Bank                  | 2.8            | 0.6       | 11.5      | 0.2  | 4.6      | 2.7         | بنك الدوحة                   |
| Ahli Bank                  | 3.6            | 1.4       | 14.8      | 0.3  | 2.9      | 4.0         | الاهلي                       |
| Intl. Islamic Bank         | 3.5            | 2.0       | 17.9      | 0.6  | 5.7      | 10.8        | الدولي                       |
| Rayan                      | 3.5            | 1.4       | 21.7      | 0.2  | 3.2      | 4.8         | الريان                       |
| Qatar First Bank (QFC)     | 0.0            | 1.8       | 8.0       | 0.2  | 0.7      | 1.5         | الأول QFC                    |
| National Leasing           | 0.0            | 0.7       | NA        | 0.0  | 1.4      | 0.9         | الاجارة                      |
| Dlala                      | NA             | 1.3       | 12.3      | 0.1  | 1.7      | 1.6         | دلالة                        |
| Qatar Oman                 | 1.2            | 0.9       | 100.4     | 0.0  | 0.9      | 0.8         | قطروعمان                     |
| Inma                       | 0.8            | 2.3       | 30.8      | 0.1  | 2.6      | 6.1         | إنماء                        |
| Banks & Financial Services | 2.7            | 1.7       | 16.1      | 0.7  | 4.9      |             | البنوك والخدمات المالية      |
| Zad Holding Company        | 3.4            | 3.1       | 25.9      | 0.7  | 5.6      | 18.0        | زاد                          |
| Qatar German Co. Med       | 0.0            | 6.9       | 184.6     | 0.0  | 0.3      | 2.0         | الطبية                       |
| Salam International        | NA             | 0.7       | 20.6      | 0.0  | 1.4      | 1.0         | السلام                       |
| Baladna                    | 3.7            | 1.9       | 25.9      | 0.3  | 3.7      | 6.8         | بلدنا                        |
| Medicare                   | 1.6            | 1.6       | 86.6      | 0.0  | 2.2      | 3.7         | الرعاية                      |
| Cinema                     | 4.2            | 2.1       | 18.4      | 1.0  | 9.1      | 18.2        | السينما                      |
| Qatar Fuel                 | 0.0            | 2.1       | NA        | -0.4 | 1.5      | 3.0         | قطر للوقود                   |
| Widam                      | 3.7            | 1.7       | 14.4      | 0.6  | 4.8      | 8.1         | ودام<br>ودام                 |
| Mannai Corp.               | 5.0            | 2.5       | 19.2      | 1.0  | 7.7      | 18.3        | رجيم<br>مجمع المناعي         |
| Al Meera                   | 3.2            | 1.4       | 23.7      | 0.1  | 1.2      | 1.7         | الميرة                       |
| Consumer Goods & Services  | 3.9            | 1.9       | 20.3      | 0.3  | 3.5      | 1.7         | الخدمات والسلع الاستهلاكية   |
| QAMCO                      | 3.9            | 0.8       | 9.5       | 0.3  | 3.6      | 3.0         | المحافظ والمسلع الرسمهار عيا |
| Ind. Manf. Co.             | 5.9            | 1.1       | 14.1      | 0.3  | 4.7      | 5.0         | التحويلية                    |
| National Cement Co.        | 5.8            | 2.9       | 14.1      | 1.3  | 6.5      | 17.4        | التحوينية<br>الاسمنت         |
| Industries Qatar           | 0.0            | 2.9       | 67.8      | 0.0  | 1.0      | 2.2         | الاسمنت<br>صناعات قطر        |
|                            | 4.6            | 1.5       | 12.8      | 1.3  | 1.0      | 17.3        | صناعات فطر<br>المستثمرين     |
| The Investors              |                |           |           | 0.0  | 10.7     | 17.3        | 0.0                          |
| Electricity & Water        | 4.5            | 0.9       | 22.4      |      |          |             | كهرياء وماء<br>أعمال         |
| Aamal                      | 0.0            | 1.0       | 24.0      | 0.0  | 1.8      | 1.8         |                              |
| Gulf International         | 4.3            | 2.0       | 16.5      | 0.1  | 1.4      | 2.5         | الخليج الدولية               |
| Mesaieed                   | 0.0            | 2.1       | 67.8      | 0.0  | 1.0      | 2.2         | مسيعيد                       |
| Investment Holding         | 4.0            | 1.8       | 11.6      | 0.1  | 1.1      | 2.0         | استثمار القابضة              |
| Industrials                | 5.0            | 2.0       | 12.6      | 0.4  | 2.6      |             | الصناعات                     |
| Qatar Insurance            | 4.1            | 0.7       | 14.0      | 0.2  | 3.4      | 2.4         | قطر                          |
| Doha Insurance             | 5.9            | 0.9       | 12.3      | 0.1  | 2.4      | 2.0         | الدوحة                       |
| QLM                        | 0.0            | 0.3       | 16.2      | 0.1  | 5.9      | 2.0         | كيو إل إم                    |
| General Insurance          | 1.9            | 1.9       | 26.5      | 0.2  | 2.1      | 4.0         | العامة                       |
| Alkhaleej Takaful          | 4.7            | 2.8       | 14.5      | 0.6  | 2.8      | 8.5         | الخليج التكافلي              |
| Islamic Insurance          | 3.7            | 3.9       | 19.6      | 0.3  | 1.8      | 6.1         | الاسلامية                    |
| Insurance                  | 3.7            | 0.8       | 15.0      | 0.2  | 3.0      |             | التأمين                      |
| United Dev. Company        | 3.8            | 0.5       | 14.0      | 0.1  | 3.1      | 1.4         | المتحدة للتنمية              |
| Barwa                      | 5.3            | 0.6       | 11.1      | 0.3  | 5.4      | 3.3         | بروة                         |
| Ezdan Holding              | 0.0            | 1.0       | 508.3     | 0.0  | 1.2      | 1.3         | إزدان القابضة                |
| Mazaya                     | 0.0            | 1.0       | NA        | -0.2 | 0.8      | 0.9         | مزايا                        |
| Real Estate                | 3.8            | 0.6       | 14.3      | 0.0  | 1.9      |             | العقارات                     |
| Ooredoo                    | 4.2            | 1.0       | 45.3      | 0.0  | 6.6      | 7.3         | Ooredoo                      |
| Vodafone Qatar             | 3.8            | 1.5       | 18.2      | 0.1  | 1.1      | 1.6         | فودافون قطر                  |
| Telecoms                   | 4.1            | 1.2       | 31.3      | 0.2  | 3.5      |             | الاتصالات                    |
| Qatar Navigation           | 3.6            | 0.6       | 11.9      | 0.6  | 13.0     | 8.2         | الملاحة                      |
| Gulf warehousing Co        | 2.3            | 1.2       | 11.3      | 0.4  | 3.5      | 4.4         | مخازن                        |
| Nakilat                    | 3.4            | 2.1       | 13.8      | 0.2  | 1.6      | 3.5         | ناقلات                       |
| Transportation             | 3.4            | 1.1       | 12.8      | 0.3  | 3.5      |             | النقل                        |
| Market                     | 2.7            | 2.2       | 18.8      | 0.3  | 2.7      |             | 0                            |

Source: Refinitiv Eikon; Note: The above-mentioned indicators were calculated according to the latest reliable financial data.

#### DISCLAIMER

It is understood that any opinions expressed by Commercial Bank Financial Services or its affiliates as to the commentary, market information, and future direction of prices of specific securities reflects the views of the individual analyst who issued them, and not necessarily represent the views of Commercial Bank Financial Services or its affiliates in any way. In no event shall CBFS or its affiliates have any liability for any direct or indirect losses incurred in connection with any decision made, action or inaction taken by any party in reliance upon the information provided in this materials or for any delays, inaccuracies, errors in, or omissions of the said information.



Contact: Commercial Bank Financial Services Dealing Room

+974 - 44495050 www.cbfin.qa